# **Thesis Guideline**





Othman Yeop Abdullah Graduate School of Business SAVE THE PLANET GO GREEN

Universiti Utara Malaysia

# **TABLE OF CONTENTS**

GEN	ERAL REQUIREMENTS OF THESIS	1
1.1 Ir	ntroduction	1
1.2 S	ubmission of Thesis	1
1.3 L	anguage	1
1.4 T	echnical Specification	1
1.4.1	General Form and Style	1
1.4.2	Paper Type and Quality	1
1.4.3	Typeface and Font Size	1
1.4.4	Margin	2
1.4.5	Spacing	2
1.4.6	Pagination	2
1.4.7	Binding	2
FOR	MAT OF THESIS	3
2.1 P	reface	3
2.1.1	Title Page	3
2.1.2	Certification of Thesis Work	3
2.1.3	Permission to Use	4
2.1.4	Abstract	4
2.1.5	Acknowledgements	4
2.1.6	Table of Content	4
2.1.7	List of Tables	4
2.1.8	List of Figures	4
2.1.9	List of Abbreviations	4
2.2	Text of Thesis	5
2.2.1	Chapter 1: Introduction	5
2.2.2	Chapter 2: Literature Review	5
2.2.3	Chapter 3: Methodology	5
2.2.4	Chapter 4: Results and Discussion	5
2.2.5	Chapter 5: Conclusion and Recommendation	5
2.3 S	upplements	6
2.3.1	Tables	6
2.3.2	Figures	6
2.3.3	Chapter Layout	6
2.3.4	Equations	6

4.2 Specific Guideline for DBA Candidates       12         4.2.1 Flowchart: DBA Guideline.       14         4.3 Specific Guideline for Master by Research Candidates       15         4.3.1 Flowchart: Master by Research Guideline       17         4.4 Specific Guideline for Master Dissertation (21 Credit Hours) and Master Research Paper (12 Credit Hours)       18         4.4.1 Flowchart: Master Research Paper (12 credits)       19         4.4.2 Flowchart: Master Dissertation (21 credits)       20         4.5 Specific Guideline for Master Project Paper       21         4.5.1 Flowchart: Master Project Paper       21         4.5.1 Flowchart: Master Project Paper       22         Appendix A: Spine and Cover of the Thesis/Dissertation/Research Paper/Project Paper       23         Appendix B: Title Page.       24         Appendix C: Certification of Thesis Work (PhD/DBA/Master by Research)       27         Appendix D: Certification of Thesis Work (Master Dissertation/Research Paper/Project Paper)       29         Appendix E: Permission to Use       31         Appendix F: Sample of Table       33         Appendix G: Sample of Table (Continued)       34         Appendix H: Sample of Figure       36	2.3.5	Footnotes	6
3.1. Units of Measurement.       7         3.2 Research Ethics.       7         3.3 Miscellaneous of Writing Conventions       7         3.3.1 Numbers.       7         3.3.2 Brackets [].       7         3.3.3 Symbol for Percentage       7         SPECIFIC GUIDELINE FOR CANDIDATES.       8         4.1 Specific Guideline for PhD and Industrial PhD (D.Mgmt) Candidates       8         4.1.1 Flowchart: PhD & D.Mgmt Guideline       11         4.2 Specific Guideline for DBA Candidates       12         4.2.1 Flowchart: DBA Guideline.       14         4.3 Specific Guideline for Master by Research Candidates       15         4.3.1 Flowchart: Master by Research Guideline       17         4.4 Specific Guideline for Master Dissertation (21 Credit Hours) and Master Research Paper (12 Credit Hours)       18         4.4.1 Flowchart: Master Research Paper (12 credits)       19         4.4.2 Flowchart: Master Dissertation (21 credits)       20         4.5 Specific Guideline for Master Project Paper       21         4.6.1 Flowchart: Master Project Paper       22         Appendix A: Spine and Cover of the Thesis/Dissertation/Research Paper/Project Paper       23         Appendix B: Title Page       24         Appendix B: Title Page       24         Appendix B: Title Page	2.3.6	References	6
3.2 Research Ethics       7         3.3 Miscellaneous of Writing Conventions       7         3.3.1 Numbers       7         3.3.2 Brackets []       7         3.3.3 Symbol for Percentage       7         3.3.3 Symbol for Percentage       7         SPECIFIC GUIDELINE FOR CANDIDATES.       8         4.1 Specific Guideline for PhD and Industrial PhD (D.Mgmt) Candidates       8         4.1.1 Flowchart: PhD & D.Mgmt Guideline       11         4.2 Specific Guideline for DBA Candidates       12         4.2.1 Flowchart: DBA Guideline       14         4.3 Specific Guideline for Master by Research Candidates       15         4.3.1 Flowchart: Master by Research Guideline       17         4.4 Specific Guideline for Master Dissertation (21 Credit Hours) and Master Research Paper (12 Credit Hours)       18         4.4.1 Flowchart: Master Research Paper (12 credits)       19         4.4.2 Flowchart: Master Dissertation (21 credits)       20         4.5 Specific Guideline for Master Project Paper       21         4.5.1 Flowchart: Master Project Paper       22         Appendix A: Spine and Cover of the Thesis/Dissertation/Research Paper/Project Paper       23         Appendix B: Title Page       24         Appendix B: Title Page       24         Appendix C: Certification of Thesi	WRI	TING CONVENTIONS	7
3.3 Miscellaneous of Writing Conventions       7         3.3.1 Numbers       7         3.3.2 Brackets []       7         3.3.3 Symbol for Percentage       7         SPECIFIC GUIDELINE FOR CANDIDATES.       8         4.1 Specific Guideline for PhD and Industrial PhD (D.Mgmt) Candidates       8         4.1.1 Flowchart: PhD & D.Mgmt Guideline       11         4.2 Specific Guideline for DBA Candidates       12         4.2.1 Flowchart: DBA Guideline       14         4.3 Specific Guideline for Master by Research Candidates       15         4.3.1 Flowchart: Master by Research Guideline       17         4.4 Specific Guideline for Master Dissertation (21 Credit Hours) and Master Research Paper (12 Credit Hours)       18         4.4.1 Flowchart: Master Research Paper (12 credits)       19         4.4.2 Flowchart: Master Dissertation (21 credits)       20         4.5 Specific Guideline for Master Project Paper       21         4.5.1 Flowchart: Master Project Paper       22         Appendix A: Spine and Cover of the Thesis/Dissertation/Research Paper/Project Paper       23         Appendix A: Spine and Cover of the Thesis/Dissertation/Research Paper/Project Paper       24         Appendix A: Spine and Cover of the Thesis/Dissertation/Research Paper/Project Paper       23         Appendix B: Title Page       24 <t< td=""><td>3.1. U</td><td>Units of Measurement</td><td>7</td></t<>	3.1. U	Units of Measurement	7
3.3.1       Numbers	3.2 R	Research Ethics	7
3.3.2       Brackets []	3.3 N	Aiscellaneous of Writing Conventions	7
3.3.3 Symbol for Percentage       7         SPECIFIC GUIDELINE FOR CANDIDATES       8         4.1 Specific Guideline for PhD and Industrial PhD (D.Mgmt) Candidates       8         4.1.1 Flowchart: PhD & D.Mgmt Guideline       11         4.2 Specific Guideline for DBA Candidates       12         4.2.1 Flowchart: DBA Guideline       14         4.3 Specific Guideline for Master by Research Candidates       15         4.3.1 Flowchart: Master by Research Guideline       17         4.4 Specific Guideline for Master Dissertation (21 Credit Hours) and Master Research Paper (12 Credit Hours)       18         4.4.1 Flowchart: Master Research Paper (12 credits)       19         4.4.2 Flowchart: Master Dissertation (21 credits)       19         4.4.2 Flowchart: Master Dissertation (21 credits)       20         4.5 Specific Guideline for Master Project Paper       21         4.5.1 Flowchart: Master Dissertation (21 credits)       20         4.5.2 Specific Guideline for Master Project Paper       21         4.5.1 Flowchart: Master Project Paper       22         Appendix A: Spine and Cover of the Thesis/Dissertation/Research Paper/Project Paper       23         Appendix B: Title Page       24         Appendix D: Certification of Thesis Work (Master Dissertation/Research Paper/Project Paper)       29         Appendix B: Permission to Use	3.3.1	Numbers	7
SPECIFIC GUIDELINE FOR CANDIDATES.       8         4.1       Specific Guideline for PhD and Industrial PhD (D.Mgmt) Candidates       8         4.1.1       Flowchart: PhD & D.Mgmt Guideline       11         4.2 Specific Guideline for DBA Candidates       12         4.2.1       Flowchart: DBA Guideline       14         4.3       Specific Guideline for Master by Research Candidates       15         4.3.1       Flowchart: Master by Research Guideline       17         4.4       Specific Guideline for Master Dissertation (21 Credit Hours) and Master Research Paper (12 Credit Hours)       18         4.4.1       Flowchart: Master Research Paper (12 credits)       19         4.4.2       Flowchart: Master Dissertation (21 credits)       20         4.5       Specific Guideline for Master Project Paper       21         4.5.1       Flowchart: Master Project Paper       22         Appendix A: Spine and Cover of the Thesis/Dissertation/Research Paper/Project Paper       23         Appendix B: Title Page       24         Appendix B: Title Page       24         Appendix D: Certification of Thesis Work (Master Dissertation/Research Paper/Project Paper)       29         Appendix D: Certification of Thesis Work (Master Dissertation/Research Paper/Project Paper)       29         Appendix E: Permission to Use       31 <td>3.3.2</td> <td>Brackets []</td> <td>7</td>	3.3.2	Brackets []	7
4.1       Specific Guideline for PhD and Industrial PhD (D.Mgmt) Candidates       8         4.1.1       Flowchart: PhD & D.Mgmt Guideline       11         4.2.2       Specific Guideline for DBA Candidates       12         4.2.1       Flowchart: DBA Guideline       14         4.3       Specific Guideline for Master by Research Candidates       15         4.3.1       Flowchart: Master by Research Guideline       17         4.4       Specific Guideline for Master Dissertation (21 Credit Hours) and Master Research Paper (12 Credit Hours)       18         4.4.1       Flowchart: Master Research Paper (12 credits)       19         4.4.2       Flowchart: Master Dissertation (21 credits)       20         4.5       Specific Guideline for Master Project Paper       21         4.5.1       Flowchart: Master Dissertation (21 credits)       20         4.5.1       Flowchart: Master Project Paper       22         Appendix A: Spine and Cover of the Thesis/Dissertation/Research Paper/Project Paper       23         Appendix B: Title Page       24         Appendix B: Certification of Thesis Work (Master Dissertation/Research Paper/Project Paper)       29         Appendix D: Certification of Thesis Work (Master Dissertation/Research Paper/Project Paper)       29         Appendix E: Permission to Use       31	3.3.3	Symbol for Percentage	7
4.1.1       Flowchart: PhD & D.Mgmt Guideline       11         4.2       Specific Guideline for DBA Candidates       12         4.2.1       Flowchart: DBA Guideline       14         4.3       Specific Guideline for Master by Research Candidates       15         4.3.1       Flowchart: Master by Research Guideline       17         4.4       Specific Guideline for Master Dissertation (21 Credit Hours) and Master Research Paper (12 Credit Hours)       18         4.4.1       Flowchart: Master Research Paper (12 credits)       19         4.4.2       Flowchart: Master Dissertation (21 credits)       20         4.5.3       Specific Guideline for Master Project Paper       21         4.5.1       Flowchart: Master Dissertation (21 credits)       20         4.5.2       Flowchart: Master Project Paper       21         4.5.1       Flowchart: Master Project Paper       21         4.5.1       Flowchart: Master Project Paper       22         Appendix A: Spine and Cover of the Thesis/Dissertation/Research Paper/Project Paper       23         Appendix B: Title Page       24         Appendix C: Certification of Thesis Work (Master Dissertation/Research Paper/Project Paper)       29         Appendix D: Certification of Thesis Work (Master Dissertation/Research Paper/Project Paper)       29         Appe	SPEC	CIFIC GUIDELINE FOR CANDIDATES	8
4.2 Specific Guideline for DBA Candidates       12         4.2.1 Flowchart: DBA Guideline       14         4.3 Specific Guideline for Master by Research Candidates       15         4.3.1 Flowchart: Master by Research Guideline       17         4.4 Specific Guideline for Master Dissertation (21 Credit Hours) and Master Research Paper (12 Credit Hours)       18         4.4.1 Flowchart: Master Research Paper (12 credits)       19         4.4.2 Flowchart: Master Dissertation (21 credits)       20         4.5 Specific Guideline for Master Project Paper       21         4.5.1 Flowchart: Master Project Paper       21         4.5.1 Flowchart: Master Project Paper       22         Appendix A: Spine and Cover of the Thesis/Dissertation/Research Paper/Project Paper       23         Appendix B: Title Page       24         Appendix C: Certification of Thesis Work (PhD/DBA/Master by Research)       27         Appendix D: Certification of Thesis Work (Master Dissertation//Research Paper/Project Paper)       29         Appendix E: Permission to Use       31         Appendix F: Sample of Table       33         Appendix G: Sample of Table (Continued)       34         Appendix H: Sample of Figure       36	4.1	Specific Guideline for PhD and Industrial PhD (D.Mgmt) Candidates	8
4.2.1       Flowchart: DBA Guideline.       14         4.3       Specific Guideline for Master by Research Candidates       15         4.3.1       Flowchart: Master by Research Guideline       17         4.4       Specific Guideline for Master Dissertation (21 Credit Hours) and Master Research Paper (12 Credit Hours)       18         4.4.1       Flowchart: Master Research Paper (12 credits)       19         4.4.2       Flowchart: Master Dissertation (21 credits)       20         4.5       Specific Guideline for Master Project Paper       21         4.5.1       Flowchart: Master Project Paper       21         4.5.1       Flowchart: Master Project Paper       21         4.5.1       Flowchart: Master Project Paper       22         Appendix A: Spine and Cover of the Thesis/Dissertation/Research Paper/Project Paper       23         Appendix B: Title Page       24         Appendix C: Certification of Thesis Work (PhD/DBA/Master by Research)       27         Appendix D: Certification of Thesis Work (Master Dissertation/Research Paper/Project Paper)       29         Appendix E: Permission to Use       31         Appendix F: Sample of Table       33         Appendix G: Sample of Table (Continued)       34         Appendix H: Sample of Figure       36	4.1.1	Flowchart: PhD & D.Mgmt Guideline	11
4.3       Specific Guideline for Master by Research Candidates       15         4.3.1       Flowchart: Master by Research Guideline       17         4.4       Specific Guideline for Master Dissertation (21 Credit Hours) and Master Research Paper (12 Credit Hours)       18         4.4.1       Flowchart: Master Research Paper (12 credits)       19         4.4.2       Flowchart: Master Dissertation (21 credits)       20         4.5       Specific Guideline for Master Project Paper       21         4.5.1       Flowchart: Master Project Paper       21         4.5.1       Flowchart: Master Project Paper       22         Appendix A: Spine and Cover of the Thesis/Dissertation/Research Paper/Project Paper       23         Appendix B: Title Page       24         Appendix C: Certification of Thesis Work (PhD/DBA/Master by Research)       27         Appendix D: Certification of Thesis Work (Master Dissertation/Research Paper/Project Paper)       29         Appendix E: Permission to Use       31         Appendix F: Sample of Table       33         Appendix G: Sample of Table (Continued)       34         Appendix H: Sample of Figure       36	4.2 S	pecific Guideline for DBA Candidates	12
4.3.1       Flowchart: Master by Research Guideline       17         4.4       Specific Guideline for Master Dissertation (21 Credit Hours) and Master Research Paper (12 Credit Hours)       18         4.4.1       Flowchart: Master Research Paper (12 credits)       19         4.4.2       Flowchart: Master Dissertation (21 credits)       20         4.5       Specific Guideline for Master Project Paper       21         4.5.1       Flowchart: Master Project Paper       21         4.5.1       Flowchart: Master Project Paper       22         Appendix A: Spine and Cover of the Thesis/Dissertation/Research Paper/Project Paper       23         Appendix B: Title Page       24         Appendix C: Certification of Thesis Work (PhD/DBA/Master by Research)       27         Appendix D: Certification of Thesis Work (Master Dissertation//Research Paper/Project Paper)       29         Appendix E: Permission to Use       31         Appendix F: Sample of Table       33         Appendix G: Sample of Table (Continued)       34         Appendix H: Sample of Figure       36	4.2.1	Flowchart: DBA Guideline	14
4.4       Specific Guideline for Master Dissertation (21 Credit Hours) and Master Research Paper (12 Credit Hours)       18         4.4.1       Flowchart: Master Research Paper (12 credits)       19         4.4.2       Flowchart: Master Dissertation (21 credits)       20         4.5       Specific Guideline for Master Project Paper       21         4.5.1       Flowchart: Master Project Paper       21         4.5.1       Flowchart: Master Project Paper       22         Appendix A: Spine and Cover of the Thesis/Dissertation/Research Paper/Project Paper       23         Appendix B: Title Page       24         Appendix C: Certification of Thesis Work (PhD/DBA/Master by Research)       27         Appendix D: Certification of Thesis Work (Master Dissertation//Research Paper/Project Paper)       29         Appendix E: Permission to Use       31         Appendix F: Sample of Table       33         Appendix G: Sample of Table (Continued)       34         Appendix H: Sample of Figure       36	4.3	Specific Guideline for Master by Research Candidates	15
(12 Credit Hours)184.4.1 Flowchart: Master Research Paper (12 credits)194.4.2 Flowchart: Master Dissertation (21 credits)204.5 Specific Guideline for Master Project Paper214.5.1 Flowchart: Master Project Paper22Appendix A: Spine and Cover of the Thesis/Dissertation/Research Paper/Project Paper23Appendix B: Title Page24Appendix C: Certification of Thesis Work (PhD/DBA/Master by Research)27Appendix D: Certification of Thesis Work (Master Dissertation//Research Paper/Project Paper)29Appendix E: Permission to Use31Appendix F: Sample of Table33Appendix G: Sample of Table (Continued)34Appendix H: Sample of Figure36	4.3.1	Flowchart: Master by Research Guideline	17
4.4.2       Flowchart: Master Dissertation (21 credits)       20         4.5       Specific Guideline for Master Project Paper       21         4.5.1       Flowchart: Master Project Paper       22         Appendix A: Spine and Cover of the Thesis/Dissertation/Research Paper/Project Paper       23         Appendix B: Title Page       24         Appendix C: Certification of Thesis Work (PhD/DBA/Master by Research)       27         Appendix D: Certification of Thesis Work (Master Dissertation//Research Paper/Project Paper)       29         Appendix E: Permission to Use       31         Appendix F: Sample of Table       33         Appendix G: Sample of Table (Continued)       34         Appendix H: Sample of Figure       36			
4.5 Specific Guideline for Master Project Paper       21         4.5.1 Flowchart: Master Project Paper       22         Appendix A: Spine and Cover of the Thesis/Dissertation/Research Paper/Project Paper       23         Appendix B: Title Page       24         Appendix C: Certification of Thesis Work (PhD/DBA/Master by Research)       27         Appendix D: Certification of Thesis Work (Master Dissertation//Research Paper/Project Paper)       29         Appendix E: Permission to Use       31         Appendix F: Sample of Table       33         Appendix G: Sample of Table (Continued)       34         Appendix H: Sample of Figure       36	4.4.1	Flowchart: Master Research Paper (12 credits)	19
4.5.1Flowchart: Master Project Paper22Appendix A: Spine and Cover of the Thesis/Dissertation/Research Paper/Project Paper23Appendix B: Title Page24Appendix C: Certification of Thesis Work (PhD/DBA/Master by Research)27Appendix D: Certification of Thesis Work (Master Dissertation//Research Paper/Project Paper)29Appendix E: Permission to Use31Appendix F: Sample of Table33Appendix G: Sample of Table (Continued)34Appendix H: Sample of Figure36	4.4.2	Flowchart: Master Dissertation (21 credits)	20
4.5.1Flowchart: Master Project Paper22Appendix A: Spine and Cover of the Thesis/Dissertation/Research Paper/Project Paper23Appendix B: Title Page24Appendix C: Certification of Thesis Work (PhD/DBA/Master by Research)27Appendix D: Certification of Thesis Work (Master Dissertation//Research Paper/Project Paper)29Appendix E: Permission to Use31Appendix F: Sample of Table33Appendix G: Sample of Table (Continued)34Appendix H: Sample of Figure36	4.5 S	pecific Guideline for Master Project Paper	21
Appendix B: Title Page			
Appendix B: Title Page			
Appendix B: Title Page	Appe	endix A: Spine and Cover of the Thesis/Dissertation/Research Paper/Project Paper	23
Appendix C: Certification of Thesis Work (PhD/DBA/Master by Research)       27         Appendix D: Certification of Thesis Work (Master Dissertation//Research Paper/Project Paper)       29         Appendix E: Permission to Use       31         Appendix F: Sample of Table       33         Appendix G: Sample of Table (Continued)       34         Appendix H: Sample of Figure       36			
Appendix E: Permission to Use       31         Appendix F: Sample of Table       33         Appendix G: Sample of Table (Continued)       34         Appendix H: Sample of Figure       36	••		
Appendix F: Sample of Table       33         Appendix G: Sample of Table (Continued)       34         Appendix H: Sample of Figure       36	••		
Appendix G: Sample of Table (Continued)	••		
Appendix G: Sample of Table (Continued)	Appe	endix F: Sample of Table	33
Appendix H: Sample of Figure			
		-	
rippendix is intent to Subline Proposal		endix I: Intent to Submit Proposal	

Appendix J: Intent to Submit Thesis/Dissertation40Appendix K: Submission of Draft Thesis for Viva Voce Session Form43Appendix L: Intent to Submit Master Dissertation/Research Paper45

#### **1.1 Introduction**

The thesis will provide candidates with an opportunity to demonstrate the ideas, research skills, and creative abilities they have gained during their graduate work. This guideline will assist candidate to meet the minimal format requirements set by the University.

#### **1.2 Submission of Thesis**

Candidates intending to submit their thesis should comply with the procedures as stated in the Postgraduate Handbook.

#### 1.3 Language

The thesis should be written either in standard American or British English or standard Bahasa Melayu. There should be consistency in the use of the language throughout the thesis. The thesis should be written in third person.

#### **1.4 Technical Specification**

#### **1.4.1 General Form and Style**

A thesis must be words processed. The recommended length of a complete PhD thesis and Industrial PhD & D.Mgmt Thesis is not more than 100,000 words, a DBA dissertation not more than 60,000 words, a Master thesis (full research) not more than 60,000 words, a Master dissertation (mix-mode) not more than 45,000 and Master Research Paper (12 credit hours) and Project Paper (6 credit hours) not more than 30,000 words. The number of words does not include references, appendices, and information on the titling/preliminary pages.

#### **1.4.2 Paper Type and Quality**

Printing should be done in letter quality or on a laser printer. White simili paper (80gm) or equivalent quality should be used. Only one side of the paper is to be used. Candidates are advised to refer closely to this guide to avoid costly errors and delays. With the exception of photographs, one type and brand name of paper must be used throughout the thesis. The standard paper size is A4 (210mm x 297mm) of A4 size and must be of good quality (80gm) with a hard, bright and even surface.

#### **1.4.3 Typeface and Font Size**

The entire text of the thesis, including headings and page numbers, must be produced using Time New Roman. The font size should be 12 point and should not be scripted or italicized except for scientific names and terms in a different language. Bold print may be used for headings. Font for Tables and Diagrams should be between 12-10 points. Footnotes and text in Tables and Diagrams should not be less than 10 point (12-10 points).

#### 1.4.4 Margin

For binding purposes, the left margin should be at least 4cm (1.5 inch) and the right, top and bottom margins should be at least 2.5cm (1 inch). Margin specifications are meant to facilitate binding and trimming. All information (text headings, footnotes and figures), including page number, must be within the text area.

#### 1.4.5 Spacing

The thesis should be typed double-spaced and for spaces between paragraphs and sections. Body text should be justified. The following, however, should be single-spaced:

- a. explanatory footnotes (if necessary);
- b. quotations longer than three lines set in a block;
- c. multi-line captions (tables, figures);
- d. appendices such as questionnaires, letters; and
- e. headings or subheadings

#### **1.4.6 Pagination**

Each page in thesis, including those in the appendices must be numbered consecutively. All pages should be numbered at the bottom of the page. Page numbers should appear by themselves and should not be placed in brackets, hyphenated or accompanied by other decorative devices. Print text or figures only on one side of each sheet. Pages should be numbered consecutively throughout the thesis, including pages for tables, figures and appendices. Each should be identified separately using an uppercase letter. The pages of the appendices should also be numbered accordingly.

Preliminary pages preceding Chapter 1 must be numbered in Roman numerals (i, ii, iii). The Title Page should not be numbered though it is counted as page i. Page 1 begins with the first page of the Introduction (or Chapter 1) but not numbered. Subsequent pages should be numbered beginning with page 2. Arabic numerals (1, 2, 3) are used on the pages of the text and supplementary sections.

#### 1.4.7 Binding

The thesis/dissertation should be bound in hard cover with Maroon colour for PhD, Red colour for Industrial PhD (D.Mgmt), Dark Brown for DBA, Green colour for Master by Research, Blue Black for Master Dissertation (Master by mix mode) and Black colour for Research Paper and Project Paper (Master by coursework). The binding should be of a fixed kind in which pages are permanently secured.

The following should be lettered in gold from the head to the foot of the thesis

- Cover, using Times New Roman 16-point fonts
- Spine, using Times New Roman 14-point fonts,
- Title of thesis;
- Name of candidate;
- Degree for which the work is submitted;
- Month and Year of submission

#### (Refer to Appendix A)

#### FORMAT OF THESIS

A thesis generally consists of three main parts:

- 1. Preface including title page, certification of thesis work, permission to use, abstracts (Bahasa Melayu and English), acknowledgements, table of contents, list of tables, list of figures, and abbreviation.
- 2. The text or main body divided into chapters and sections.
- 3. Supplement consist of tables, bibliography or references, and appendices.

The sequence is as listed below:

	ITEMS	REMARKS
1.	Blank Page	
2.	Title page	Not to be paginated but counted as 1 or i. Subsequent pages are paginated and are numbered consecutively or according to the chapter and listed in the Table of Contents
3.	Certification of Thesis Work	
4.	Permission to Use	
5.	Abstract	
6.	Abstrak	
7.	Acknowledgement	
8.	Table of Content	
9.	List of Tables	
10.	List of Figures	
11.	List of Abbreviation/Notations/	
	Glossary of Terms	
12.	Text of Thesis (Chapters)	
13.	References	
14.	Appendices	
15.	Blank Page	
2.1 P	reface	

#### 2.1.1 Title Page

Title Page should include the following:

- a. Full title of thesis (in uppercase using Times New Roman 12-point fonts)
- b. Full name of author (in uppercase using Times New Roman 12-point fonts)
- c. Degree for which the thesis is submitted (in titlecase using Times New Roman 12point fonts)
- d. Name of the institution to which the thesis is submitted, e.g.:College of Business (in titlecase using Time New Roman 12-point fonts)

#### (Refer to Appendix B)

#### 2.1.2 Certification of Thesis Work

Certification from the Thesis Committee must be included. The sheets is in **peach colour** for PhD, D.Mgmt, DBA & Master by Research, signed by Chairman of the Viva, External Examiner, Internal Examiner and Supervisor/s. (**Refer to Appendix C**)

The sheets for Research Paper & Project Paper (Master by coursework) is in **pink colour**, signed by Chairman of the Viva, Examiner and Supervisor. The sheets can be obtained from the Othman Yeop Abdullah Graduate School of Business's office. (**Refer to Appendix D**).

#### 2.1.3 Permission to Use

Students are expected to include in the front of their thesis a statement in paragraph form granting permission to use the thesis under specifically stated conditions, and indicating the address of the person to whom request for such permission should be sent (**Refer to Appendix E**).

#### 2.1.4 Abstract

An abstract in both Bahasa Melayu and English must be included, with the former version appearing before the latter if the thesis is written is Bahasa Melayu, and vice versa. The abstract should identify clearly and succinctly the purpose of the research, the methods used, the results obtained and the significance of the results or findings. The abstract should be written in one page, single spacing, and should be between 250 - 300 words. The candidates should also include between three and five keywords at the bottom of the abstract. All the keywords should be in small letter. The abstracts should be checked and verified by Language Centre, UUM.

#### 2.1.5 Acknowledgements

Acknowledgements usually contain written expression of appreciation for guidance and assistance from individuals and institutions. The acknowledgements should not exceed 250 words.

#### 2.1.6 Table of Content

The table of contents must list and provide page references for all elements of the thesis. For the text of the thesis, it will indicate chapters, sections and important subdivisions of each section. The numbering and format of material in the table of contents must be identical to the way this material appears in the text of the thesis. The title of each chapter should be written in full capital with no terminal punctuation. The title of a subdivision of a chapter or section should be in small letters, with the exception of the first letter of significant words.

#### 2.1.7 List of Tables

The list of tables follows the table of content. This list includes the number of each table, the title and the page number. The lists should be in small letters, with the exception of the first letter of significant words.

#### 2.1.8 List of Figures

The list of figures follows the list of tables. This list includes the number of each figure, the title and the page number. The lists should be in small letters, with the exception of the first letter of significant words.

#### 2.1.9 List of Abbreviations

The list includes all non-standard abbreviations used in the text of the thesis. It follows the list of figures. The lists should be in small letters, with the exception of the first letter of significant words.

#### 2.2 Text of Thesis

Generally, the body of a thesis consists of the following sections.

#### 2.2.1 Chapter 1: Introduction

- Background of the Study
- Problem Statement
- Research Questions
- Research Objectives
- Scope and Limitations of the Study
- Definition of Key Terms
- Organization of the Thesis

#### 2.2.2 Chapter 2: Literature Review

It is critical reviews of literature and theories related to the topic of the thesis. It is meant to act as a base for the experimental of analytical section of the thesis. Literature selected must be related to the research as a base to guide the development of research framework.

#### 2.2.3 Chapter 3: Methodology

Methodology describes the methods and techniques as follows:

- Research Framework
- Hypotheses/Propositions Development
- Research Design
- Operational Definition
- Measurement of Variables/Instrumentation
- Data Collection:
- Sampling
- Data Collection Procedures
- Techniques of Data Analysis

#### 2.2.4 Chapter 4: Results and Discussion

Analyses of data and findings of the research are described in this chapter. It presents complete results and analyses of the study in the form of figures, tables or text so that the key information is highlighted. Results and discussions may consist of more than one chapter depending on the nature of research.

#### 2.2.5 Chapter 5: Conclusion and Recommendation

Key findings are summarized according to the research objectives. The significance of the findings and their theoretical, practical and policy implications should be highlighted. Recommendation for future research should also be included.

Note:

These are the basic requirement of the thesis contents. Candidates are allowed, with the consent of their respective supervisors, to add or rearrange the contents as deemed suitable for their research.

#### **2.3 Supplements**

#### 2.3.1 Tables

Tables are labelled according to the chapter in which they appear. For example, tables in Chapter 3 are numbered sequentially: Table 3.1, Table 3.2 etc. The title is placed above the table, left justified and in the following format:

Table 3.1 *Short Title* (italic)

#### (Refer to Appendix F)

If the table is more than one page, the continued table on the following page should indicate that it is a continuation. If the table contains a citation, the source of the reference should be placed below the table. (**Refer to Appendix G**)

#### 2.3.2 Figures

Figures such as map, charts, graphs, diagrams, photographs should be labelled according to the chapter in which they appear. For example, figures in Chapter 3 are numbered sequentially: Figures 3.1, Figures 3.2 etc. The title is placed below the figure, left justified and in the following format:

Figures 3.1 Short Title (italic)

#### (Refer to Appendix F)

#### 2.3.3 Chapter Layout

A chapter may be divided into major sections and subsections. A major section is numbered with the First level 1, 2, 3 and subsection is numbered (1.1, 1.1.1, 1.1.2). This should be consistent throughout the thesis and to be limited to 3 levels if possible.

#### 2.3.4 Equations

All equations are considered as text and numbered according to the chapter.

#### 2.3.5 Footnotes

Footnotes are used to clarify certain terms, to state conversion factors and not to cite authority for specific statement or research findings. The footnotes should stand at the foot of relevant pages. The numbering of footnotes should begin with I and continue within the chapter or appendix, and not throughout the whole text. The font should be smaller from the text (font size 10).

#### 2.3.6 References

Reference is a term commonly taken to mean a list of work cited. *Please refer to the recent edition of APA (American Psychological Association) publication manual. APA writing style requires a reference list be double spaced and that entries have a hanging indent (p. 180, APA Publication manual).* 

#### 3.1. Units of Measurement

The International System of Units (SI) must be used for all scientific data.

#### **3.2 Research Ethics**

Research ethics involves all the moral and professional issues relating to research. The most serious breach of ethical standards in writing a research report/dissertation/thesis is the offence of plagiarism. Plagiarism is defined as the use of original work, of ideas or actual texts created by others, without acknowledging the original source. University has the mechanism to verify the authenticity of the thesis; hence the researcher is expected to comply with the maximum requirement of 25% of the direct quotes with appropriate citations. As for plagiarism elements, the similarity index via Turn-it-in should not exceed 20%.

#### **3.3 Miscellaneous of Writing Conventions**

#### 3.3.1 Numbers

All integers less than ten should be spelt out unless they are attached to units of measure (e.g. 5 kg, 10 ml etc.). If a sentence begins with a number, write the numbers in word. Use numerals for series of figures, (e.g. 8 balls, 18 softballs, etc.).

#### 3.3.2 Brackets []

Within direct quotations, brackets are used to enclose any explanatory note inserted by the writer, e.g. "The said year [1998], it was a glorious year to be remembered (Maznah, 1998).

#### **3.3.3** Symbol for Percentage

The symbol % may be used in place of the word percent, e.g. 43%. If the candidate uses 43 percent, consistency should be maintained.

```
09
THESISGUIDELINE
```

#### 4.1 Specific Guideline for PhD and Industrial PhD (D.Mgmt) Candidates

1. Registration: September/February semester

The candidates **must** activate their status by registering as a student every semester.

- 2. The candidates are advised to work closely with their supervisor(s) regarding their research project.
- 3. The students are required to register and pass the following two (2) pre-requisite courses before they continue with their research:
  - i. SZRZ6014 Research Methodology
  - ii. SCLE6014 Academic Writing; and/or
  - iii. Any other courses as determined by the supervisor or Academic Committee
- 4. The candidates are required to present their research work at several occasions organized by the College of Business. A reminder letter would be issued to each candidate a month prior to each presentation.
  - Symposium (Month 6 for full-time/ Month 12 for part time).

The objective of the symposium is to provide an opportunity for candidates to share their preliminary research ideas as a preparation to defend their research proposals in month 12.

• Proposal Defense (Month 12 for full-time/ Month 18 for part time).

The candidates are required to defend their proposals to a committee. The committee comprises a chairperson and two reviewers appointed by the College. Before the proposal defense, the candidates are required to:

- i. Submit the "Intent to Submit Proposal" form together with the Turn-it-in report. This can be done one month before the actual submission date. (**Refer** to appendix I)
- ii. Submit three (3) copies of the proposal to the College.

Once the proposal has been submitted, a defense date will be determined by the college. After the defense, the reviewers would provide written comments and recommend the status of the research proposal at the end of the session. The candidates are required to make amendments based on the comments and suggestions given by the reviewers. In case where candidates are required to re-defend their proposal, they are given a maximum of 6 months to refine and to successfully re-defend their research proposal. Failure to do so would result in the candidate being terminated from the program.

The research proposal should be between 25,000 - 30,000 words and cover the following topics:

- Chapter 1: Background of the study, problem statement, research questions, research objectives, scope of the study, and significance of the study.
- Chapter 2: Literature review

- Chapter 3: Research methodology (Research framework, Hypotheses/Propositions Development, Research Design, Operational Definition and Instrumentation, Data Collection Sampling and Procedure, Technique of Data Analysis).
- Presentation of research findings (Month 24-36).

Candidates are encouraged to share their research findings and get feedback from the participants as a preparation to write their thesis.

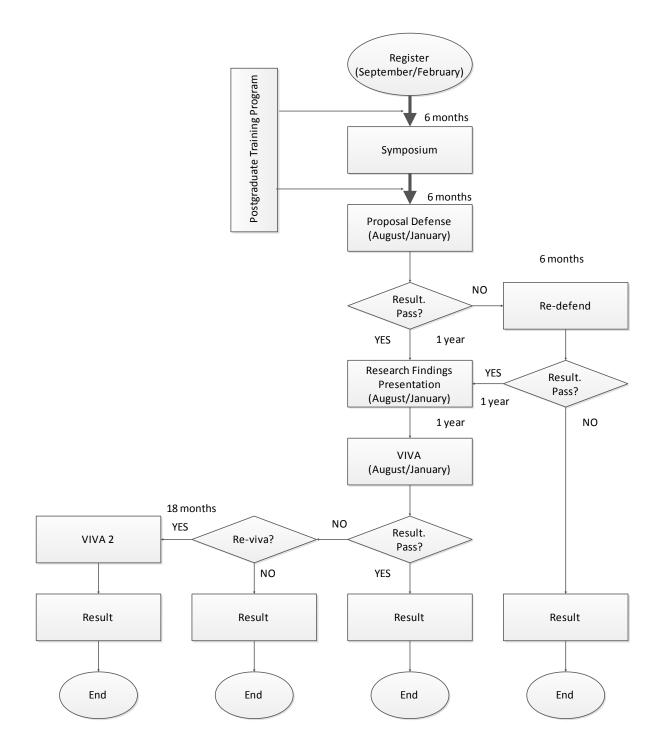
- 5. The candidates are expected to be ready for examination of their thesis (*viva voce*) in month 36 for full time/ month 60 for part-time. Before the *viva voce*, the candidates are required to:
  - a. Produce at least two (2) articles, by choosing either option A or Option B:
    - i. Option A, in which
      - At least one (1) article is accepted for publication in ISI Journal or Scopus; and
      - At least one (1) article is under review for publication in a refereed journal.
    - ii. Option B, (for PhD) in which
      - Two (2) articles are published in a refereed journal
    - iii. Option B, (For D.Mgmt only), in which
    - Produce one (1) article which is published in a refereed journal
    - iv. Option C (For D.Mgmt only)
      - Produce at least one (1) patented product co-owned by candidates, supervisor (s) and UUM.
  - b. Submit the "Intent to Submit Thesis" form together with the Turn-it-in report. This can be done three months before the actual submission date. (**Refer to** appendix J)
  - c. Submit three (3) copies of the draft thesis to the College along with the "Submission of Draft Thesis for Viva Voce Session" form (**Refer to appendix K**) endorsed by their respective supervisors. (Within approximately two (2) months, the candidates will be informed the date for the *viva voce* session).
  - d. Pay the fee before the *viva* voce session
- 6. The candidates are given time to make the necessary corrections/amendments based on the following results:
  - Pass the candidate be awarded the relevant degree
  - Pass with minor revision the candidate be awarded the relevant degree, subject to making the required amendments and corrections (Within three (3) months period)
  - Conditional Pass with major revision the candidate is required to make major alterations to his/her thesis and resubmit the work for another assessment to the examiners concerned, but a second viva is not required (Within twelve (12) months)
  - Reschedule examination the candidate is required to make major alterations to his/her thesis and resubmit the work for another assessment to the examiners concerned and a second viva is required and the outcome is either pass or fail (Within eighteen (18) months)
  - M Phil the candidate be conferred a degree of a lower status
  - Fail the candidate has failed

The candidates are advised to make corrections with guidance from the supervisor(s) based on comments and suggestions given by the examiners. Corrections that meet the requirements based on the comments and suggestions by the examiner(s) will be endorsed by the panel of the Oral Examination Board (members of the viva session).

- 7. Before binding the final thesis, approval (signatures) for the Certification of Theses/ Dissertation from the College should be obtained.
- 8. The candidates should submit three (3) hardcopies of the thesis: two (2) in hard cover, and one (1) loose copy, and one (1) softcopy in CD form. The candidate may then request for a letter of certification from the College that he/she has completed the study and will be awarded the degree.1 2

THESISGUIDELINE

## 4.1.1 Flowchart: PhD & D.Mgmt Guideline



#### 4.2 Specific Guideline for DBA Candidates

1. Registration: September/February semester.

The candidates should activate their status by registering as a student every semester. Payment of fees should be made at the Bursary before registration.

- 2. The candidates are advised to work closely with their supervisor(s) regarding their research project.
- 3. The candidates are required to defend their proposals to a committee in month six (6) after registration. The committee comprises of a chairperson and two reviewers appointed by the College. Before the proposal defense, the candidates are required to:
  - a. Submit the "Intent to Submit Proposal" form together with the Turn-it-in report. This can be done one month before the actual submission date. . (**Refer to appendix I**)
  - b. Submit three (3) copies of the proposal to the College at least two (2) weeks prior to the defense.

The reviewers would provide written comments and recommend the status of the research proposal at the end of the session. The candidates are required to make amendments based on the comments and suggestions given by the reviewers. In case of candidates required to re-defend their proposals, they are given a maximum of six (6) months to refine and to successfully re-defend their research proposals. Failure to do so would result in the candidate being terminated from the program.

The research proposal should be between 10,000 - 15,000 words and cover the following topics:

- Chapter 1: Background of the study, problem statement, research questions, research objectives, scope of the study, and significance of the study.
- Chapter 2: Literature review
- Chapter 3: Research methodology (Research framework, Hypotheses/Propositions Development, Research Design, Operational Definition and Instrumentation, Data Collection Sampling and Procedure, Technique of Data Analysis).
- 5. The candidates are expected to be ready for *viva voce* in month eighteen (18). Before the *viva voce*, the candidates are required to:
  - a. Submit the "Intent to Submit Thesis" Form. This can be done three months before the actual submission date. (**Refer to appendix J**)
  - b. Submit three copies of the proposal to the College along with the "Submission of Draft Thesis for Viva Voce Session" form (**Refer to appendix K**) endorsed by their respective supervisors. (Within approximately two (2) months, the candidates will be informed the date for the *viva voce* session).
  - c. Pay the fee before the viva voce session

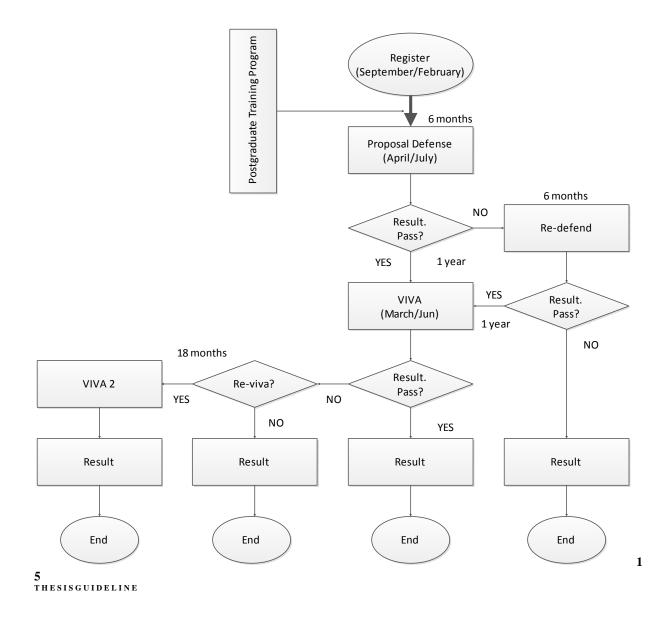
The candidates are given time to make the necessary corrections/amendments based on the following results:

- Pass the candidate be awarded the relevant degree
- Pass with minor revision the candidate be awarded the relevant degree, subject to making the required amendments and corrections (Within three (3) months period)
- Conditional Pass with major revision the candidate is required to make major alterations to his/her thesis and resubmit the work for another assessment to the examiners concerned, but a second viva is not required (Within twelve (12) months)
- Reschedule examination the candidate is required to make major alterations to his/her thesis and resubmit the work for another assessment to the examiners concerned and a second viva is required and the outcome is either pass or fail (Within eighteen (18) months for DBA)
- M Phil the candidate be conferred a degree of a lower status
- Fail the candidate has failed

The candidates are advised to make corrections with guidance from the supervisor/s based on comments and suggestions given during the viva session by the examiners. Corrections that meet the requirements based on the comments and suggestions by the examiner/s will be endorsed by the panel of the Oral Examination Board (members of the viva session).

- 5. Before binding the final thesis, approval (signatures) for the Certification of Thesis/ Dissertation from the College should be obtained.
- 6. The candidates should submit three (3) hardcopies of the thesis: two (2) in hard cover, and one (1) loose copy, and one (1) softcopy in CD form.
- 7. The candidates may then request for a letter of certification from the College that he/she has completed the study and will be awarded the degree.

#### 4.2.1 Flowchart: DBA Guideline



#### 4.3 Specific Guideline for Master by Research Candidates

1. Registration: September/February semester.

The candidates should activate their status by registering as a student every semester. Payment of fees should be made at the Bursary before registration.

- 2. The candidates are advised to work closely with their supervisor(s) regarding their research work.
- 3. The candidates are recommended to attend a series of research trainings organized by the College during their first semester of enrolment (please refer to the Postgraduate Training Program for details).
- 4. The candidates are required to defend their proposals to a committee in month six (6) after registration. The committee comprises of a chairperson and at least one reviewer appointed by the College. Before the proposal defense, the candidates are required to:
  - a. Submit the "Intent to Submit Proposal" form together with the Turn-it-in report. This can be done one month before the actual submission date. (**Refer** to appendix I)
  - b. Submit three (3) copies of the proposal to the College.

Once the proposal has been submitted, a defense date will be determined by the college. After the defense, the reviewers would provide written comments and recommend the status of the research proposal at the end of the session. The candidates are required to make amendments based on the comments and suggestions given by the reviewers. In case of candidates required to re-defend their proposals, they are given a maximum of 3 months to refine and to successfully re-defend their research proposals.

The research proposal should be between 10,000 - 15,000 words and cover the following topics:

Chapter 1:	Background of the study, problem statement, research questions, research
	objectives, scope of the study, and significance of the study.
Chapter 2:	Literature review
Chapter 3:	Research methodology (Research framework, Hypotheses/Propositions
	Development, Research Design, Operational Definition and
	Instrumentation, Data Collection Sampling and Procedure, Technique of
	Data Analysis).

- 5. The candidates are expected to be ready to defend their thesis in month 18. Before the *viva*, the candidates are required to:
  - a. Submit the "Intent to Submit Thesis" Form. This can be done one month before the actual submission date. (**Refer to appendix J**)
  - b. Submit three copies of the proposal to the College along with the "Submission of Draft Thesis for Viva Voce Session" form (**Refer to appendix K**) endorsed by their respective supervisors. (Within approximately two (2) months, the candidates will be informed the date for the *viva voce* session).
  - c. Pay the fee before the *viva voce* session

6. Within 1 month, the candidates will be informed for the viva session (oral examination for the theses defense). Results of the viva are given immediately after the viva session ends.

The candidates are given time to make the necessary corrections/amendments based on the following results:

- Pass the candidate be awarded the relevant degree
- Pass with minor revision the candidate be awarded the relevant degree, subject to making the required amendments and corrections (Within three (3) months period)
- Conditional Pass with major revision the candidate is required to make major alterations to his/her thesis and resubmit the work for another assessment to the examiners concerned, but a second viva is not required (Within six (6) months)
- Reschedule examination the candidate is required to make major alterations to his/her thesis and resubmit the work for another assessment to the examiners concerned and a second viva is required and the outcome is either pass or fail (Within twelve (12) months)
- Fail the candidate has failed

The candidate is advised to make corrections with guidance from the supervisor/s based on comments and suggestions given during the viva session by the examiners.

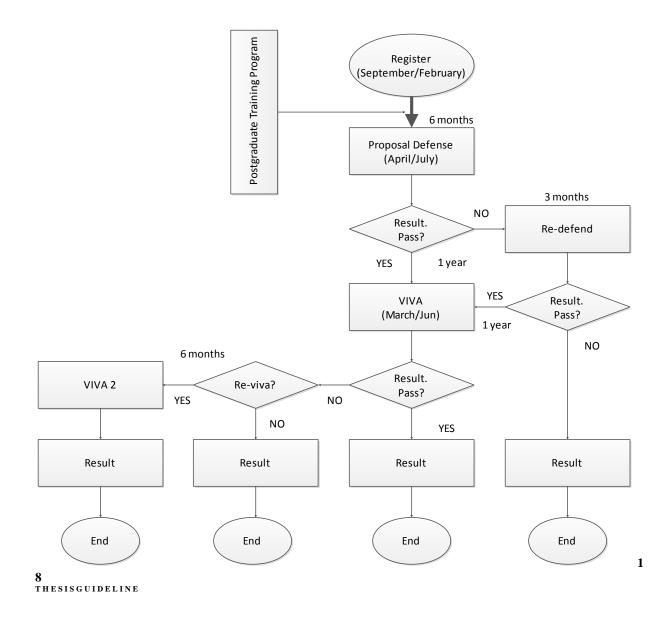
Corrections that meet the requirements based on the comments and suggestions by the examiner/s will be endorsed by the panel of the Oral Examination Board (members of the viva session).

- 8. Before binding the final thesis, approval (signatures) for the Certification of Theses/ Dissertation from the College should be obtained.
- 9. The candidates should submit three (3) hardcopies of the thesis: two (2) in hard cover, and one (1) loose copy, and one (1) softcopy in CD form.
- 10. The candidates may then request for a letter of certification from the College that he/she has completed the study and will be awarded the degree

A summary of the above procedures is presented in figure 3:17

THESISGUIDELINE

## 4.3.1 Flowchart: Master by Research Guideline

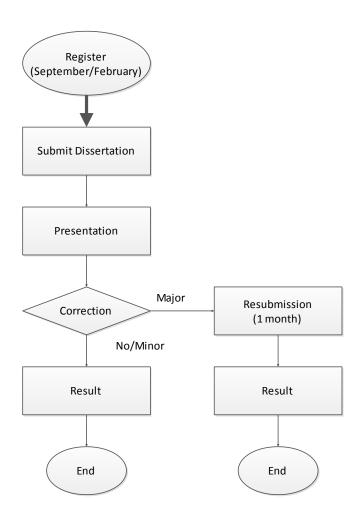


# 4.4 Specific Guideline for Master Dissertation (21 Credit Hours) and Master Research Paper (12 Credit Hours)

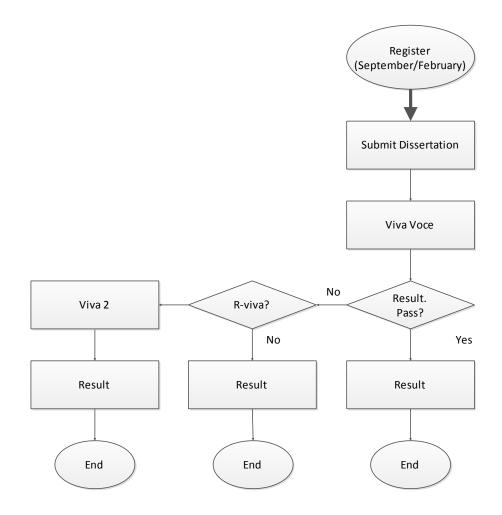
- 1. The candidates may register for a Master dissertation upon completion of all coursework. However, the candidates are advised to start their research work prior to the registration to ensure that the dissertation can be completed on time.
- 2. Once registered, candidates are advised to work closely with their supervisor(s) regarding their research work.
- 3. A presentation date will be scheduled by College of Business.
- 4. Before the *viva*, the candidates are required to:
  - a. Submit the "Intent to Submit Research Paper/Dissertation" Form. This can be done one month before the actual submission date. (Refer to appendix L)
  - b. Submit three copies (for Master Dissertation) and two copies (for Research Paper) of the proposal to the College along with the Turn-it-In Report two (2) weeks or more before the *viva voce* date.
- 5. The viva voce session for **Master Dissertation** will be evaluated by two (2) internal examiners appointed by the College and chaired by chairperson appointed by the College. The examiners would provide written comments and to recommend the status of the dissertation. The candidates are given a maximum of one month until the last date of the submission to make corrections (if any) based on the comments and suggestions given by the examiners. The marks are given by both examiners (50% each).
- 6. The viva voce session for **Research Paper** will be evaluated by one (1) examiner and chaired by chairperson appointed by the College. The examiners would provide written comments and to recommend the status of the dissertation. The candidates are given a maximum of one month until the last date of the submission to make corrections (if any) based on the comments and suggestions given by the examiner. The marks are given by examiners (40%) and supervisor (60%).
- 7. The marks scale are as following grading system:
  - High Distinction (90-100)
  - Distinction (75-89)
  - Credit (60-74)
  - Pass (55-59)
  - Fail (0-54)
- 8. Before binding the final dissertation/research paper, approval (signatures) for the Certification of Dissertation/Research Paper (pink form) from the College should be obtained.
- 9. The candidates should submit three (3) hardcopies of the dissertation/research paper: two (2) in hard cover, and one (1) loose copy, and one (1) softcopy in CD form.
- 10. The candidates may then request for a letter of certification from the College that he/she has completed the study and will be awarded the degree.

A summary of the above procedures is presented below.

# 4.4.1 Flowchart: Master Research Paper (12 credits)



# 4.4.2 Flowchart: Master Dissertation (21 credits)



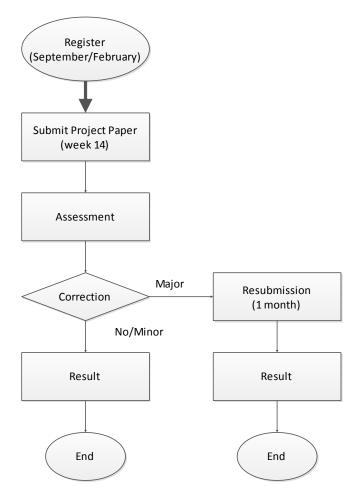
#### 4.5 Specific Guideline for Master Project Paper


- 1. The candidates may register for a Master project upon completion of all coursework. However, the candidates are advised to start their research work prior to the registration to ensure that the project paper can be completed on time.
- 2. Once registered, candidates are advised to work closely with their supervisor(s) regarding their research work.
- 3. The candidates must submit two (2) copies of their project paper by week fourteen (14). The project paper will be evaluated by an examiner appointed by the College. The examiner would provide written comments and to recommend the status of the project paper. The candidates are given a maximum of one month until the last date of the submission to make corrections (if any) based on the comments and suggestions given by the examiner. The marks are given by both examiner (40%) and supervisor (60%).
- 4. Before binding the final project paper, approval (signatures) for the Certification of Project Paper (pink form) from the College should be obtained.
- 5. The candidates should submit three (3) hardcopies of the thesis: two (2) in hard cover, and one (1) loose copy, and one (1) softcopy in CD form.
- 6. The candidates may then request for a letter of certification from the College that he/she has completed the study and will be awarded the degree.

A summary of the above procedures is presented below.

19 THESISGUIDELINE

# 4.5.1 Flowchart: Master Project Paper







Appendix A: Spine and Cover of the Thesis/Dissertation/Research Paper/Project Paper


THESISGUIDELINE THESISGUIDELINE

#### Appendix B: Title Page for PhD/Master by Research



Thesis Guideline | 24





# Appendix C: Certification of Thesis Work (PhD/DBA/Master by Research)

		Kolej Pern (College of B Universiti Utar	usiness)
ANT BLOU BLOU		PERAKUAN KERJA TI (Certification of thes	
Kami, yang bert (We, the unders		latangan, memperakukan bahawa ed, certify that)	
		MUHAMMAD NASAI	
calon untuk ljazah (candidate for the de		DOCTOR OF PHILOSOPH	IY
(has presented his/h	ier t	hesis / dissertation of the following title): (tajuk tesis)	
dengan memuaskan 23 Ogos 2011. That the said thesis	i, se /dis	seperti yang tercatat di muka surat tajuk dan (as it appears on the title page and front cou tersebut boleh diterima dari segi bentuk s bagaimana yang ditunjukkan oleh calon dala sertation is acceptable in form and content a strated by the candidate through an oral exami	ver of the thesis / dissertation). serta kandungan dan meliputi bidang ilmu am ujian lisan yang diadakan pada : nd displays a satisfactory knowledge of the
Pengerusi Viva (Chairman for Viva)	•	Assoc. Prof. Dr. Shahizan bin Hassan	Tandatangan (Signature)
Pemeriksa Luar (External Examiner)		Assoc. Prof. Dr. Husnayati binti Hussin	Tandatangan (Signature)
	1	Dr. Mohamad Hisyam bin Selamat	Tandatangan (Signature)
Pemeriksa Dalam (Internal Examiner)			

Nama Pelajar (Name of Student)	:	Muhammad Nasai
Tajuk Tesis (Title of the Thesis)	:	Factors Influencing User Participation in the Implementation of State Financial Accounting System in Indonesia
Program Pengajian (Programme of Study)	I	Doctor of Philosophy
Nama Penyelia/Penyelia-penyelia (Name of Supervisor/Supervisors)	:	Assoc. Prof. Dr. Kamil bin Md Idris Tandatangan (Signature)
Nama Penyelia/Penyelia-penyelia (Name of Supervisor/Supervisors)	ł	Dr. Zainol bin Bidin Tandatangan (Signature)

## Appendix D: Certification of Thesis Work (Master Dissertation /Research Paper/Project Paper)

OTHMAN YEOP ABDULLAH GRADUATE SCHOOL OF BUSINESS Universiti Utara Malaysia						
PER	RAKUAN KERJA DISERTASI/KERTA (Certification of Dissertation/Res					
Kami, yang bertandatanga (We, the undersigned, cert	in, memperakukan bahawa <i>lify that</i> )					
	ASMILA HUSSIN					
calon untuk ljazah (candidate for the degree	MASTER OF SCIENCES (MANA	GEMENT)				
telah mengemukakan te (has presented his/her th	sis / disertasi yang bertajuk: hes <i>is / dissertation of the following title):</i>					
(has presented his/her th	nesis / dissertation of the following title):					
(has presented his/her th	nesis / dissertation of the following title):	/ALAYSIA				
(has presented his/her th SHARED V (h Bahawa tesis/disertasi memuaskan, sebagaima 10 Disember 2013. That the said thesis/diss	ISION AND FAMILY BUSINESS SUCCESSIO ON MALAY FAMILY BUSINESS IN M seperti yang tercatat di muka surat tajuk dar as it appears on the title page and front cover or tersebut boleh diterima dari segi bentuk sertu na yang ditunjukkan oleh calon dalam ujian lis	IALAYSIA h kulit tesis / disertasi. f the thesis / dissertation). a kandungan dan meliputi bidang ilmu dengan an yang diadakan pada : displays a satisfactory knowledge of the field of				
(has presented his/her the SHARED V (has been been been been been been been bee	ISION AND FAMILY BUSINESS SUCCESSION ON MALAY FAMILY BUSINESS IN M Seperti yang tercatat di muka surat tajuk dar as it appears on the title page and front cover or tersebut boleh diterima dari segi bentuk sertu na yang ditunjukkan oleh calon dalam ujian lis ertation is acceptable in form and content and	IALAYSIA h kulit tesis / disertasi. f the thesis / dissertation). a kandungan dan meliputi bidang ilmu dengan an yang diadakan pada : displays a satisfactory knowledge of the field of				

Nama Pelajar (Name of Student)	;	Asmila Hussin
Tajuk Tesis/Dissertation (Title of the Thesis/ Dissertation)	:	Shared Vision And Family Business Succession Conflict : A Case Study On Malay Family Business in Malaysia
Program Pengajian (Programme of Study)	, ,	Master Of Sciences (Management)
Nama Penyelia/Penyelia-penyelia (Name of Supervisor/Supervisors)	:	Dr. Norashidah Binti Hashim Tandatangan (Signature)

#### **Appendix E: Permission to Use Page**

#### PERMISSION TO USE (For PhD/D.Mgmt/Master By Research Candidate)

In presenting this thesis in fulfillment of the requirements for a Post Graduate degree from the Universiti Utara Malaysia (UUM), I agree that the Library of this university may make it freely available for inspection. I further agree that permission for copying this thesis in any manner, in whole or in part, for scholarly purposes may be granted by my supervisor(s) or in their absence, by the Dean of Othman Yeop Abdullah Graduate School of Business where I did my thesis. It is understood that any copying or publication or use of this thesis or parts of it for financial gain shall not be allowed without my written permission. It is also understood that due recognition shall be given to me and to the UUM in any scholarly use which may be made of any material in my thesis.

Request for permission to copy or to make other use of materials in this thesis in whole or in part should be addressed to:

Dean of Othman Yeop Abdullah Graduate School of Business Universiti Utara Malaysia 06010 UUM Sintok Kedah Darul Aman

#### **PERMISSION TO USE** (For DBA/Master By Coursework Candidate)

In presenting this dissertation/project paper in partial fulfillment of the requirements for a Post Graduate degree from the Universiti Utara Malaysia (UUM), I agree that the Library of this university may make it freely available for inspection. I further agree that permission for copying this dissertation/project paper in any manner, in whole or in part, for scholarly purposes may be granted by my supervisor(s) or in their absence, by the Dean of Othman Yeop Abdullah Graduate School of Business where I did my dissertation/project paper. It is understood that any copying or publication or use of this dissertation/project paper parts of it for financial gain shall not be allowed without my written permission. It is also understood that due recognition shall be given to me and to the UUM in any scholarly use which may be made of any material in my dissertation/project paper.

Request for permission to copy or to make other use of materials in this dissertation/project paper in whole or in part should be addressed to:

Dean of Othman Yeop Abdullah Graduate School of Business Universiti Utara Malaysia 06010 UUM Sintok Kedah Darul Aman

#### **Appendix F: Sample of Table**

 Table 1.1

 Market Capitalization Percentages and Total Value of Stock Traded (% of GDP)

Year	Total Value of Stock	Market Capitalization %	Change in Market Capitalization
	Traded %		%
2004	37.59	22.57	38
2005	41.67	25.07	64,7
2006	42.87	33.45	5,4
2007	46.73	44.28	46
2008	32.82	16.12	- 46
2009	57.34	36.73	45
2010	57.34	41.71	34,7

Source: World Bank indicators 2010, Turkey. Capital market board of Turkey, annual report 2010

# Appendix G: Sample of Tables (Continued)

Author	Definition
Bowen (1953)	CSR refers to the obligations of business to pursue those policies, to make those decisions or to follow those lines of action which are desirable in terms of the objectives and values of our society.
Frederick (1960)	Social responsibility in the final analysis implies a public posture towards society's economic and human resources and a willingness to see that those resources are used for broad social ends and not simply for the narrowly circumscribed interests of private persons and firms.
Friedman (1962)	There is one, and only one, social responsibility of business – to use its resources and engage in activities designed to increase its profits so long as it stays within the rules of the game which is to say, engage in open and free competition without deception or fraud
Davis and Blomstrom (1966)	Social responsibility refers to a person's obligation to consider the effects of their decisions and actions on the whole social system.
Andrews (1973)	CSR is a balance between voluntary restraint of profit maximization, sensitivity to the social costs of economic activity and to the opportunity to focus corporate power objectives that are possible but sometimes less economically attractive than socially desirable.
Arrow (1973)	Firms 'ought to' maximize profit according to their social obligation since business profit represents the net contribution that the firm makes to the social good. On this basis, profit should be as large as possible and only be limited by law and ethical codes.
Sethi (1975)	Social responsibility implies bringing corporate behaviour up to a level where it is congruent with the prevailing social norms, values and expectations of performance.
Carroll (1979)	The social responsibility of a business encompasses the economic, legal ethical and discretionary expectations that society has of organizations at a given point in time.
Jones (1980)	Corporate social responsibility is the notion that corporations have an obligation to constituent groups in society other than stockholders and beyond that prescribed by law and union contract.

Table 3.1 List of CSR Definitions by Various Scholars

Table 3.1 (Continued)	
Author	Definition
Wood (1991)	The basic idea of corporate social responsibility is that business and society are inter-woven rather than distinct entities.
Bloom and Gundlach (2000)	CSR is the obligation of the firm to its stakeholders – people and groups – who can affect or who are affected by corporate policies and practices. These obligations go beyond legal requirements and the company's duties to its shareholders. The fulfilment of these obligations is intended to minimize any harm and maximize the long run beneficial impact of the firm on society.
Baker (2003)	CSR is about how companies manage business processes to produce an overall positive impact of the firm on society.
Van Marrewijk (2003)	CSR is associated with the communion aspect of people and organizations, whilst corporate sustainability (CS) is associated with the agency principle. Therefore, CSR relates to phenomenon such as transparency, stakeholder dialogue and sustainability reporting, while CS focuses on value creation, environmental management, environmental friendly production systems, human capital management and so forth.
Crowther and Rayman- Bacchus(2004)	CSR in its broadest definition is concerned with what is – or should be – the relationship between the global corporation, governments and individual citizens whilst in its more local context it is concerned with the relationship between a corporation and its local society in which it resides or operates, or with the relationship between a corporation and its stakeholders.

Source: Kakabadse et al. (2007)

### **Appendix H: Sample of Figure**

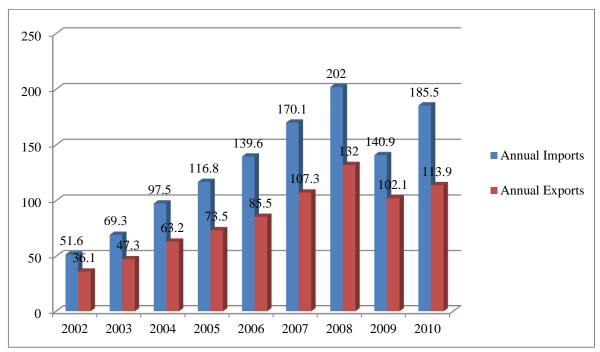


Figure 1.4

Annual Exports and Imports in Turkey in the Period 2002-2010 (Billion USD) Source: Turkish statistical institute, 2010

# Appendix I: Intent to Submit Proposal

	Othman Yeop Abdullah Graduate School of Business Universiti Utara Malaysia
INTENT TO SUBMIT PROPOSAL	
<ul> <li>To: Dean <ul> <li>Othman Yeop Abdullah Graduate School of Business Universiti Utara Malaysia</li> </ul> </li> <li>PART 1 <ul> <li>(To be filled up by Student)</li> </ul> </li> <li>I intend to submit my proposal to be examined within 1 month.</li> </ul>	
Name of Student:	
Matric No. : Programme of Study: Ph.D DBA	
Master (by Research)	
Master (by Research) Proposal title:	
Proposal title:	
Proposal title:	
Proposal title:  Candidate's Signature	Date

РА	ART III (To be filled up by Main Supervisor)		
I here	I hereby nominate the examiners as details below:		
INTI	INTERNAL EXAMINER		
1.	Name :		
	College :		
	Ext. No :		
2.	Name :		
	College :		
	Ext. No :, E-mail :		
3.	Name :		
	College :		
Ext. No :, E-mail :			
	Signature and Official Stamp Date		

PART 1V Appointment	
Internal Examiner I :	
Internal Examiner II :	
Signature :	Date:
Dean Othman Yeop Abdullah Graduate School of Business UUM College of Business	
PART V For Office Use Only	
Received :	
Appointment of Examiners:	
Proposal Submitted to Examiners :	
Proposal Defense Date :	

# Appendix J: Intent to Submit Thesis/Dissertation

To:       Dean         Othman Yeop Abdullah Graduate School of Business         Universiti Utara Malaysia         To:       Dean         Othman Yeop Abdullah Graduate School of Business         UUM College of Business         (Accounting Building)         Universiti Utara Malaysia         06010 UUM Sintok, Kedah         Tel: 6 04 928 3904 / 4821         Fax: 6 04 928 5220         www.cob.uum.edu.my	ION		
PART I (To be filled up by Student)			
I intent to submit my thesis/dissertation to be examined within 3 months.			
Name of Student :			
Matric No. : H/P No: Email:			
Programme of Study : PhD DBA Master (by Research)			
Thesis/Dissertation Title:			
 Candidate's Signature * Note: Please submit 3 copies of the thesis within 3 months	Date		
PART II       (To be filled up by the Main Supervisor)         I am satisfied with his/her progress and have no objection regarding his/her intention.			
Signature and Official Stamp	 Date		

4

2

PART III (To be filled up by the Main Supervisor)
I hereby nominate the examiners as details below: (Please attach CV of the examiners)
EXTERNAL EXAMINER
1. Name :
Address (Office) :
Telephone/ Hand phone: / / /
2. Name :
Address (Office) :
Telephone/ Hand phone: / /
E-mail :
3. Name :
Address (Office) :
Telephone/ Hand phone:
E-mail :
INTERNAL EXAMINER
1. Name :
College :
Ext. No : Hand Phone No: E-mail :
2. Name :
College :
Ext. No : Hand Phone No: E-mail :

PART IV (Appointment)	
Internal Examiners :	
External Examiners :	
External Examiners :	
Signature :	Date:
Assistant Vice Chancellor	
PART V (For Office Use Only)	
Received:	
Appointment of Examiners:	
Thesis/Dissertation Submitted to Examiners:	
Viva:	

# Appendix K: Submission of Draft Thesis for Viva Voce Session Form



#### SUBMISSION OF DRAFT THESIS/DISSERTATION FOR VIVA VOCE SESSION

UUM/OYAGSB/L-4

Date:

Dean

Othman Yeop Abdullah Graduate School of Business Universiti Utara Malaysia 06010 UUM Sintok Kedah Darul Aman Tel: 04-9284821 / Fax: 04-9285220 Website: <u>www.oyaqsb.uum.edu.my</u> / www.uum.edu.my (Attn: Mrs. Zaidah binti Abd. Wahab)

Dear Sir

#### SUBMISSION OF DRAFT THESIS/DISSERTATION FOR VIVA VOCE SESSION

l,	, Matric No:
a candidate of the Programme of	
hereby submit my Draft Thesis/Dissertation entitled:_	
	······································
(Candidate must submit Three (3) bound copies of Graduate School of Business, Universiti Utara Malay	f the draft thesis/dissertation to the Othman Yeop Abdullah /sia).
Candidate's Signature	Supervisor's Signature & Official Stamp
(FOR OF	FICE USE ONLY)
Recipient:	Signature:
Official Stamp:	

Date:



# SUBMISSION OF AMENDED THESIS/DISSERTATION FOR REVIVA SESSION

UUM/OYAGSB/L-4

Date:

Dean

Othman Yeop Abdullah Graduate School of Business Universiti Utara Malaysia 06010 UUM Sintok Kedah Darul Aman Tel: 04-9284821 / Fax: 04-9285220 Website: <u>www.oyaqsb.uum.edu.my</u> / www.uum.edu.my (Attn: Mrs. Zaidah binti Abd. Wahab)

Dear Sir

#### SUBMISSION OF AMENDED THESIS/DISSERTATION FOR REVIVA SESSION

I, \_\_\_

\_\_\_\_, Matric No: \_\_\_\_

a candidate of the Programme of \_

hereby submit my Amended Thesis/Dissertation entitled:\_\_\_\_\_

(Candidate must submit Three (3) bound copies of the amended thesis/dissertation to the Othman Yeop Abdullah Graduate School of Business, Universiti Utara Malaysia).

Candidate's Signature	Supervisor's Signature & Official Stamp
	(FOR OFFICE USE ONLY)
Recipient:	Signature:
Official Stamp:	
Date:	

## Appendix L: Intent to Submit Master Dissertation/Research Paper

Othman Yeop Abdullah Graduate School of Business Universiti Utara Malaysia	OYAGSB/RP 003
INTENT TO SUBMIT GRADUATE RESEARCH PAPER/DIS	SERTATION
b: Dean Othman Yeop Abdullah Graduate School of Business Universiti Utara Malaysia 06010 UUM Sintok, Kedah Tel: 6 04 928 5656 / 4821 Fax: 6 04 928 5220 www.oyagsb.uum.edu.my (Attn: Mrs. Wan Zalinda Azlin Binti Megat Alang) YART I (To be filled up by Student) ptent to submit my research paper (discription to be promined within 2 yearly	
ntent to submit my research paper/dissertation to be examined within 3 weeks.	
ame of Student :	<u></u>
latric No. : H/P No: Email:	
rogramme of Study : Master by Coursework Master by Coursework and Dissertation (for Economic Stu	dents only)
esearch Paper/Dissertation Title:	
andidate's Signature	Date
Note: Please submit 2 copies of the Research Paper together with this form.	
PART II (To be filled up by the Supervisor)	
im satisfied with his/her progress and have no objection regarding his/her intention.	

	OYAGSB/RP 003
PART III (To be filled up by the Main Supervisor)	
I hereby nominate the examiners as details below:	
INTERNAL EXAMINER	
1 Nores	
1. Name :	****
College :	
Ext. No : Hand Phone No: E	-mail :
2. Name :	
College :	
Ext. No : Hand Phone No: E-	mail :
PART IV (Approval from School)	
APPROVED/NOT APPROVED	
Signature and stamp : on behalf of:	Date
Dean School	
	***************************************
PART V (For Office Use Only)	
Received:	
Appointment of Examiners:	
Research Paper/Dissertation Submitted to Examiners:	
Viva Date:	